


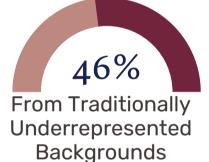
2I4 Students Enrolled



I3I Women

83 Men

What is a seminary student? AUGUST 2023





U.S. states represented



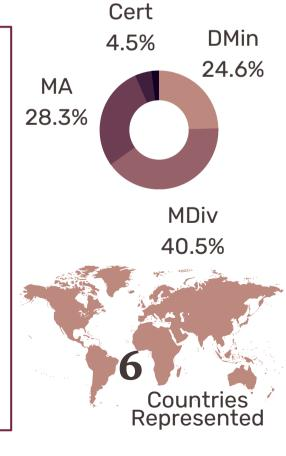
(Average) though our students range from 22-77 years of age

42%

are employed in ministry and plan to continue

71%

have been appointed or elected to leadership positions in church or religious organization



88% fully online student

Enrollment Report AUGUST 2023



Executive Summary Enrollment Indicators

- Record number of women enrolled
- Record number from underrepresented backgrounds
- Over 650 graduates around the world
- Record growth in Doctor of Ministry programs

DEGREE PROGRAM HEADCOUNT	2023	2022	2021	2020	2019	2018
Masters	128	135	135	140	114	88
Master of Divinity (M.Div.)	66	62	69	70	69	51
M.A. Theological Studies	26	27	29	25	16	16
M.A. in Theology & Social Justice	15	18	13	15	12	9
M.A. in Transformational Leadership	6	15	16	21	15	12
M.A. in Ministry Practice	4	6	5	7	2	0
M.A. in Spiritual Formation	11	7	3	2	0	0
Advanced Certificate (AC)	14	17	18	7	1	0
AC in Biblical Interpretation	3	3				
AC in Black Church Studies	1					
AC (Build-Your-Own)	8	11				
AC in Chaplaincy	1	1				
AC in Spiritual Direction	1	2	3	2	0	0
Non-degree and Audits	10	7	16	19	15	9
Doctor of Ministry (D.Min.)	62	41	47	46	42	36
Total Student Enrollment	214	200	219	214	172	133

ACCREDITATIONS

The Association of Theological Schools